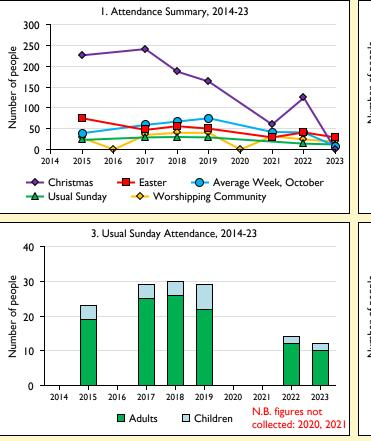
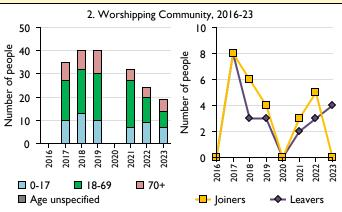
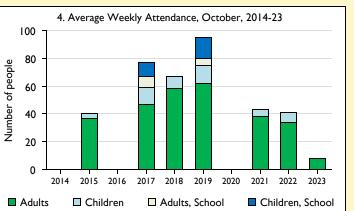
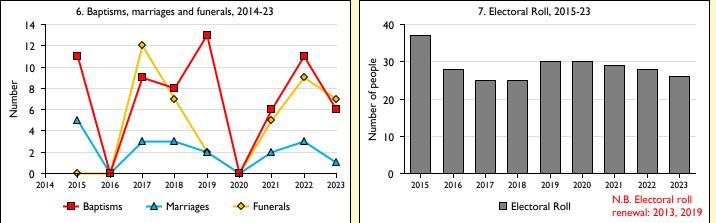
SfM Dashboard for the Parish of Ambrosden in the deanery of BICESTER & ISLIP



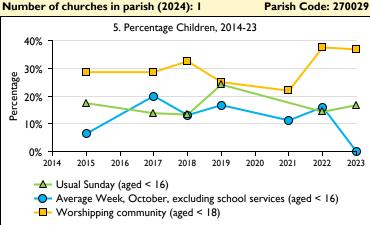






Parish population (2021): 5137 Parish Diocese National % aged 0-19 25% 24% 23% % aged 20-44 46% 33% 33% % aged 45-69 24% 30% 31% % aged 70 & over 5% 12% 14% % Christian 42% 45% 46% 9% 13% 11% % non-Christian religion Parish deprivation rank (IMD 2019): 8753 (1=most deprived parish in the Church of England, 12,239=least deprived) For more detailed census & deprivation info: see http://arcg.is/IRaS4CS https://www.churchofengland.org/researchandstats and http://www2.cuf.org.uk/poverty-england/poverty-map

Parish Census and deprivation summary



This dashboard contains figures as submitted by churches currently in the parish Attendance statistics: taken from annual Statistics for Mission returns.

Average weekly attendance: attendance at Sunday and midweek church services & fresh expressions in October; Figs I & 5 do not include attendance at services for schools.

Easter: Easter Eve & Easter Day; Christmas: Christmas Eve & Christmas Day. Baptisms: all baptisms & thanksgivings.

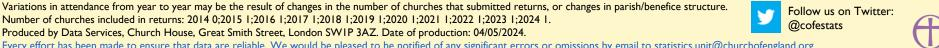
Marriages: marriages and services of prayer & dedication after civil marriages. Funerals: those held in church & at crematoria/cemeteries.

Because of pandemic-related church closures, Easter figures were not collected in 2020.

Census data: taken from the 2021 national Census.

Deprivation statistics: IMD taken from the English Indices of Deprivation, published by the Ministry of Housing, Communities & Local Government, Sept 2019. The above statistics have been mapped onto parish boundaries so are approximations.

For more information, see: https://www.churchofengland.org/researchandstats



Every effort has been made to ensure that data are reliable. We would be pleased to be notified of any significant errors or omissions by email to statistics.unit@churchofengland.org

THE CHURCH OF ENGLAND