
# Census Dashboard for the parish of Yelford in the Deanery of WITNEY

# Population of parish and deanery 2011, 2018 and 2021

	Parish	Deanery
2011	0	63884
2018	0	66946
2021	#N/A	69097

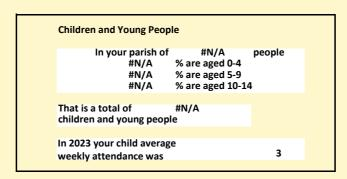
# Parish Population 1 0.9 0.8 0.7 0.6 0.5 0.4 0.3 0.2 0.1 0 2011 2018 2021

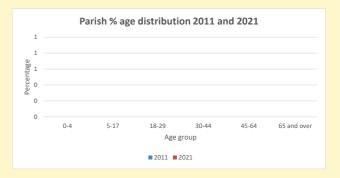


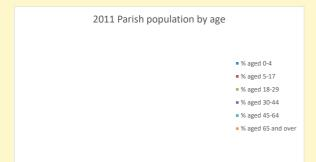
# Parish population, Census and deprivation summary


Deprivation Rank 2019 #N/A

As at Jan 2024. 1=most deprived parish in the Church of England, 12,307=least deprived









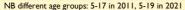
### Number of churches in parish (2022): I

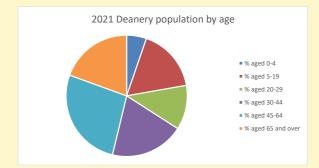
For more detailed census & deprivation info: see http://arcg.is/1RaS4CS https://www.churchofengland.org/researchandstats and http://www2.cuf.org.ulv/poverty-england/poverty-map

770

V2 Produced by Diocese of Oxford September 2024







Census data: taken from the 2011 and 2021 national Census and the 2018 population update.

Deprivation statistics: IMD taken from the English Indices of Deprivation, published by the Ministry of Housing, Communities & Local Government, Sept 2019.

The above statistics have been mapped onto parish boundaries so are approximations.

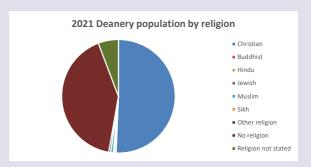
For more information, see:

https://www.churchofengland.org/researchandstats

### Religion of those in your parish



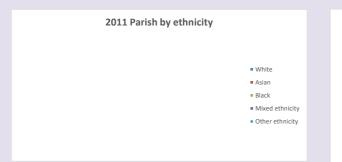




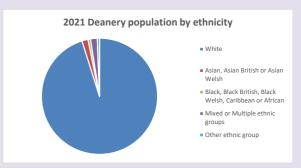
6

Your parish population in 2021 was #N/A
In 2021 #N/A said they are Christian. That is #N/A people. In your parish your average weekly attendance is

# Ethnicity of those in your parish







# Thoughts to ponder:

What has surprised you in these tables and charts?

Does your congregation(s) reflect the age and ethnic mix of your parish?

Where are those who have identified as Christians who do not attend your church(es)? Do you have other Christian denomination churches in your parish?

How might this influence your mission plans?

This dashboard contains figures as submitted by churches currently in the parish Attendance statistics: taken from annual Statistics for Mission returns.

Average weekly attendance: attendance at Sunday and midweek church services & fresh expressions in October.

Every effort has been made to ensure that data are reliable. We would be pleased to be notified of any significant errors or omissions by email to parishreturns@oxford.anglican.org