Census Dashboard for the parish of Uffington in the Deanery of VALE OF WHITE HORSE

Population of parish and deanery 2011, 2018 and 2021


	Parish	Deanery
2011	796	19494
2018	865	22046
2021	867	22704

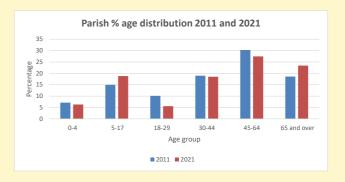
Parish Population Deanery Population 1000 25000 900 20000 700 600 15000 500 400 10000 300 200 5000 100 2018 2018 2011 2011

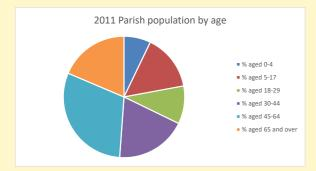
Parish population, Census and deprivation summary

Deprivation Rank 2019 7,897

As at Jan 2024. 1=most deprived parish in the Church of England, 12,307=least deprived







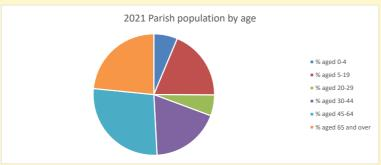


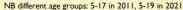
Number of churches in parish (2022): I

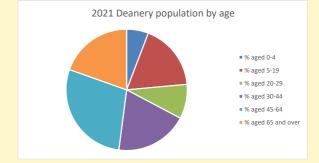
For more detailed census & deprivation info: see http://arcg.is/1RaS4CS

 $https://www.churchofengland.org/researchand stats\\ and http://www2.cuf.org.uk/poverty-england/poverty-map$

V2 Produced by Diocese of Oxford September 2024







Census data: taken from the 2011 and 2021 national Census and the 2018 population update.

Deprivation statistics: IMD taken from the English Indices of Deprivation, published

by the Ministry of Housing, Communities & Local Government, Sept 2019.

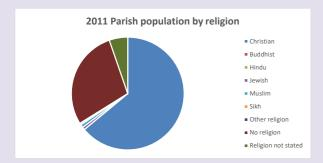
The above statistics have been mapped onto parish boundaries so are approximations.

For more information, see:

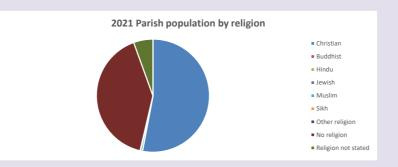
https://www.churchofengland.org/researchandstats

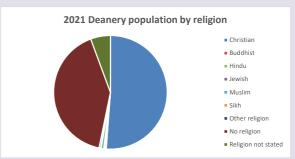
Uffington in the Deanery of VALE OF WHITE HORSE

Religion of those in your parish



In 2021





Your parish population in 2021 was

53.0% said they are Christian.

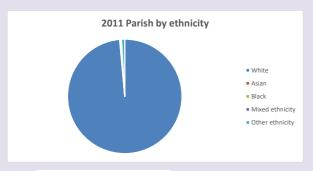
That is

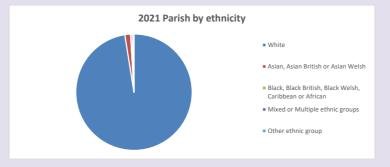
459 people. In your parish your average weekly attendance is

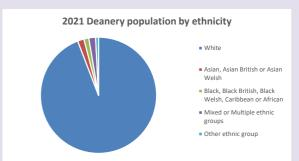
867

21

Ethnicity of those in your parish







Thoughts to ponder:

What has surprised you in these tables and charts?

Does your congregation(s) reflect the age and ethnic mix of your parish?

Where are those who have identified as Christians who do not attend your church(es)? Do you have other Christian denomination churches in your parish?

How might this influence your mission plans?

This dashboard contains figures as submitted by churches currently in the parish Attendance statistics: taken from annual Statistics for Mission returns.

Average weekly attendance: attendance at Sunday and midweek church services & fresh expressions in October.