Census Dashboard for the parish of Eaton Hastings in the Deanery of VALE OF WHITE HORSE

Population of parish and deanery 2011, 2018 and 2021 Parish Deanery 2011 66 19494 2018 72 22046

2021

49


Parish Population	Deanery Population
80 ————	25000 ————
70	
60	20000
50	15000
40 —	
30 —	10000
20 —	5000 —

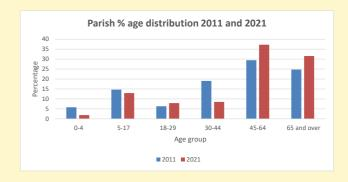
22704

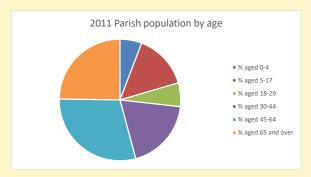
Parish population, Census and deprivation summary

Deprivation Rank 2019 10.549

As at Jan 2024. 1=most deprived parish in the Church of England, 12,307=least deprived





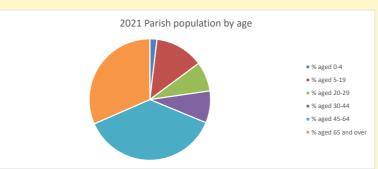




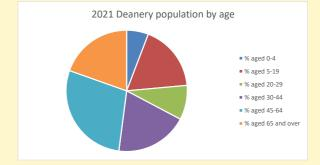
Number of churches in parish (2022): I

For more detailed census & deprivation info: see http://arcg.is/1RaS4CS https://www.churchofengland.org/researchandstats

and http://www2.cuf.org.uk/poverty-england/poverty-map V2 Produced by Diocese of Oxford September 2024



NB different age groups: 5-17 in 2011, 5-19 in 2021



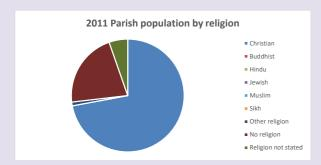
Census data: taken from the 2011 and 2021 national Census and the 2018 population update. Deprivation statistics: IMD taken from the English Indices of Deprivation, published by the Ministry of Housing, Communities & Local Government, Sept 2019. The above statistics have been mapped onto parish boundaries so are approximations.

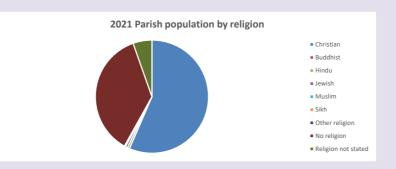
For more information, see:

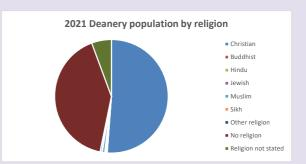
https://www.churchofengland.org/researchandstats

Eaton Hastings in the Deanery of VALE OF WHITE HORSE

Religion of those in your parish







Your parish population in 2021 was

In 2021 56

56.5% said they are Christian.

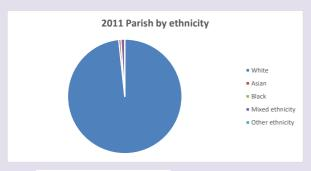
That is

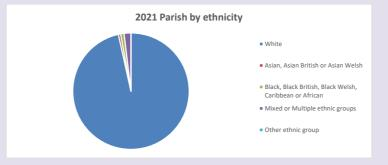
28 people. In your parish your average weekly attendance is

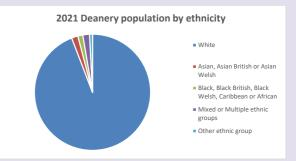
49

4

Ethnicity of those in your parish







Thoughts to ponder:

What has surprised you in these tables and charts?

Does your congregation(s) reflect the age and ethnic mix of your parish?

Where are those who have identified as Christians who do not attend your church(es)? Do you have other Christian denomination churches in your parish?

How might this influence your mission plans?

This dashboard contains figures as submitted by churches currently in the parish Attendance statistics: taken from annual Statistics for Mission returns.

Average weekly attendance: attendance at Sunday and midweek church services & fresh expressions in October.