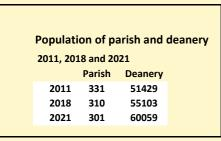
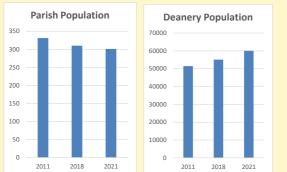
Census Dashboard for the parish of Middleton Stoney in the Deanery of BICESTER & ISLIP





Deprivation Rank 2019 7,921 As at Jan 2024. 1=most deprived parish in the Church of England, 12,307=least deprived

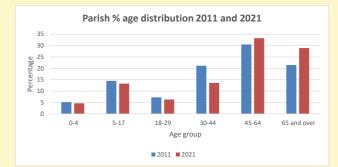
 Children and Young People

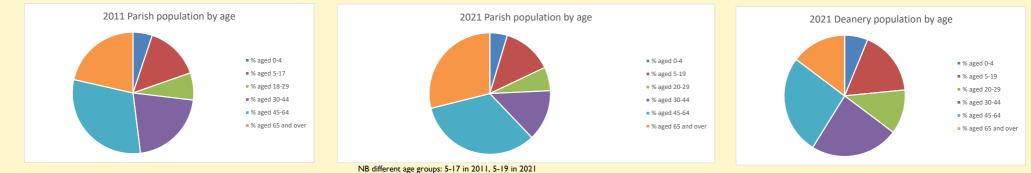
 In your parish of
 301
 people

 4.7 % are aged 0-4
 5.0 % are aged 5-9
 3.0 % are aged 10-14

 That is a total of
 38
 38

 children and young people
 1





Parish code: 270052

Number of churches in parish (2022): I

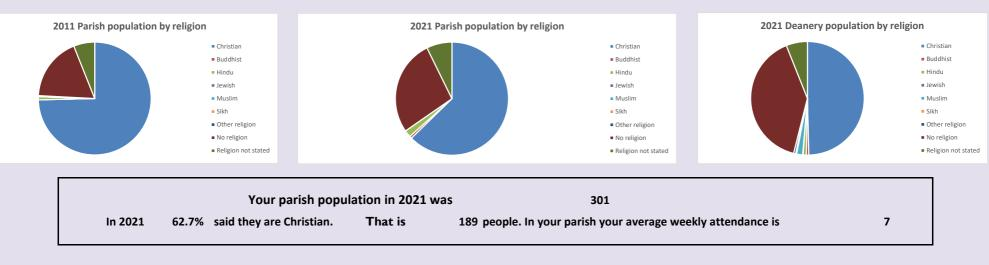
For more detailed census & deprivation info: see http://arcg.is/1RaS4CS https://www.churchofengland.org/researchandstats and http://www2.cuf.org.uk/poverty-england/poverty-map 562 V2 Produced by Diocese of Oxford September 2024 Census data: taken from the 2011 and 2021 national Census and the 2018 population update. Deprivation statistics: IMD taken from the English Indices of Deprivation, published by the Ministry of Housing, Communities & Local Government, Sept 2019. The above statistics have been mapped onto parish boundaries so are approximations. For more information, see: https://www.churchofengland.org/researchandstats

2011 2018 2021

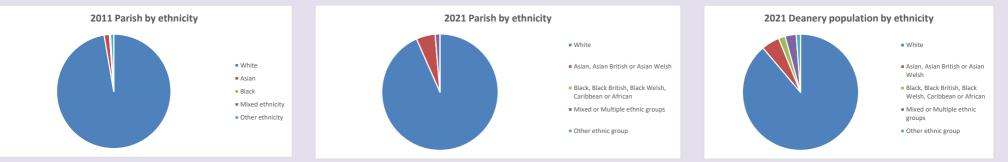
Parish population, Census and deprivation summary

Middleton Stoney in the Deanery of BICESTER & ISLIP

Religion of those in your parish



Ethnicity of those in your parish



Thoughts to ponder:

What has surprised you in these tables and charts?

Does your congregation(s) reflect the age and ethnic mix of your parish?

Where are those who have identified as Christians who do not attend your church(es)? Do you have other Christian denomination churches in your parish?

How might this influence your mission plans?

This dashboard contains figures as submitted by churches currently in the parish

Attendance statistics: taken from annual Statistics for Mission returns.

Average weekly attendance: attendance at Sunday and midweek church services & fresh expressions in October.