Census Dashboard for the parish of Chesterton in the Deanery of BICESTER & ISLIP

Population of parish and deanery 2011, 2018 and 2021


	Parish	Deanery
2011	860	51429
2018	3116	55103
2021	1193	60059

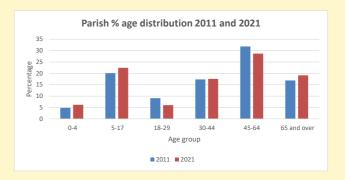
Parish Population Deanery Population 3500 70000 3000 60000 2500 50000 2000 40000 30000 1000 20000 500 10000 2018 2018 2011 2011

Parish population, Census and deprivation summary

Deprivation Rank 2019 7,913

As at Jan 2024. 1=most deprived parish in the Church of England, 12,307=least deprived







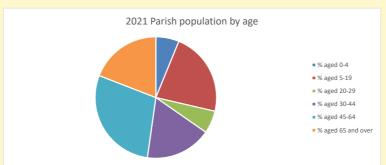


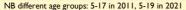
Number of churches in parish (2022): I

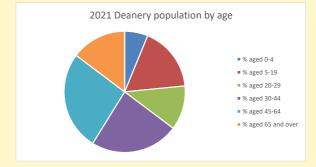
For more detailed census & deprivation info: see http://arcg.is/1RaS4CS

https://www.churchofengland.org/researchandstats and http://www2.cuf.org.uk/poverty-england/poverty-map

V2 Produced by Diocese of Oxford September 2024







Census data: taken from the 2011 and 2021 national Census and the 2018 population update. Deprivation statistics: IMD taken from the English Indices of Deprivation, published

by the Ministry of Housing, Communities & Local Government, Sept 2019.

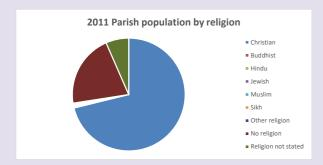
The above statistics have been mapped onto parish boundaries so are approximations.

For more information, see:

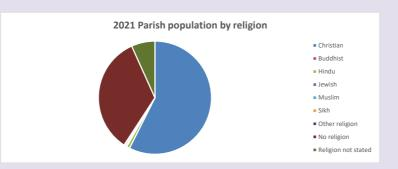
https://www.churchofengland.org/researchandstats

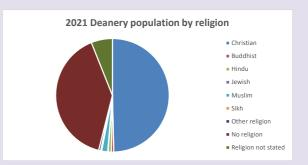
Chesterton in the Deanery of BICESTER & ISLIP

Religion of those in your parish



In 2021





Your parish population in 2021 was

57.4% said they are Christian.

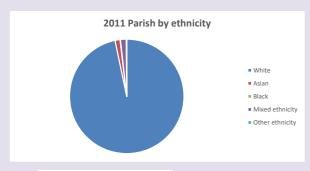
That is

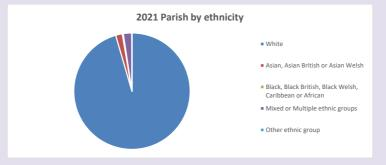
685 people. In your parish your average weekly attendance is

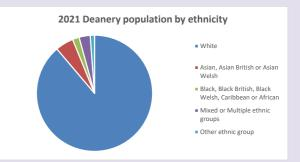
1193

10

Ethnicity of those in your parish







Thoughts to ponder:

What has surprised you in these tables and charts?

Does your congregation(s) reflect the age and ethnic mix of your parish?

Where are those who have identified as Christians who do not attend your church(es)? Do you have other Christian denomination churches in your parish?

How might this influence your mission plans?

This dashboard contains figures as submitted by churches currently in the parish Attendance statistics: taken from annual Statistics for Mission returns.

Average weekly attendance: attendance at Sunday and midweek church services & fresh expressions in October.