Census Dashboard for the parish of Ardley w Fewcott in the Deanery of BICESTER & ISLIP

Population of parish and deanery 2011, 2018 and 2021 Parish Deanery 2011 770 51429 2018 749 55103

2021

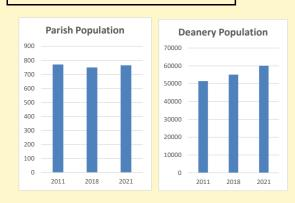
764


60059

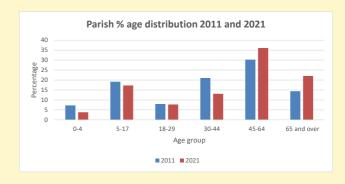
Parish population, Census and deprivation summary

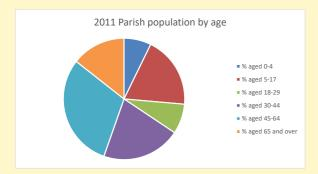
Deprivation Rank 2019 4,780

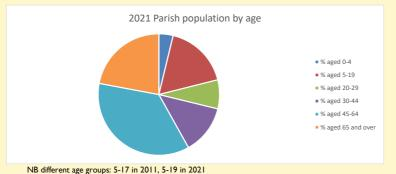
As at Jan 2024. 1=most deprived parish in the Church of England, 12,307=least deprived

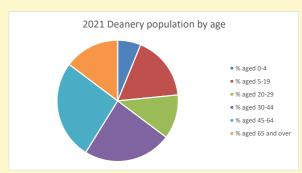












Parish code: 270030

Number of churches in parish (2022): I

For more detailed census & deprivation info: see http://arcg.is/1RaS4CS

 $https://www.churchofengland.org/researchandstats\\ and http://www2.cuf.org.uk/poverty-england/poverty-map$

V2 Produced by Diocese of Oxford September 2024

Census data: taken from the 2011 and 2021 national Census and the 2018 population update.

Deprivation statistics: IMD taken from the English Indices of Deprivation, published

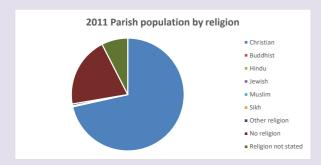
by the Ministry of Housing, Communities & Local Government, Sept 2019.

The above statistics have been mapped onto parish boundaries so are approximations.

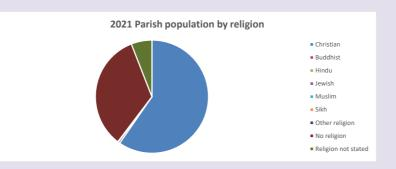
For more information, see:

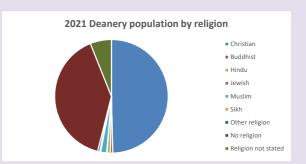
https://www.churchofengland.org/researchandstats

Religion of those in your parish



In 2021





Your parish population in 2021 was

59.6% said they are Christian.

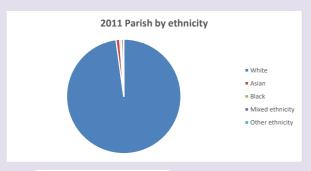
That is

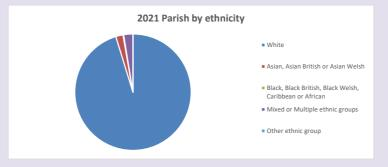
456 people. In your parish your average weekly attendance is

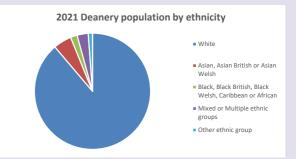
764

27

Ethnicity of those in your parish







Thoughts to ponder:

What has surprised you in these tables and charts?

Does your congregation(s) reflect the age and ethnic mix of your parish?

Where are those who have identified as Christians who do not attend your church(es)? Do you have other Christian denomination churches in your parish?

How might this influence your mission plans?

This dashboard contains figures as submitted by churches currently in the parish $% \left(1\right) =\left(1\right) \left(1\right)$

Average weekly attendance: attendance at Sunday and midweek church services & fresh expressions in October.

Attendance statistics: taken from annual Statistics for Mission returns.