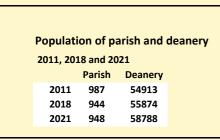
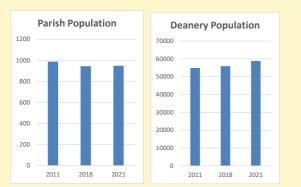
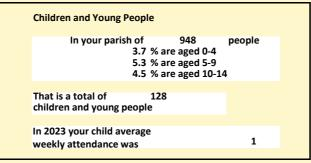
Census Dashboard for the parish of Warborough in the Deanery of ASTON & CUDDESDON

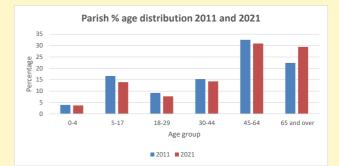


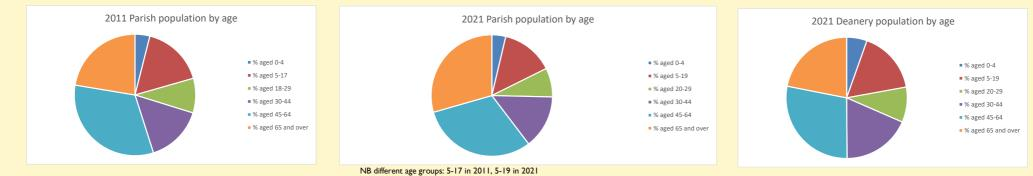


	Deprivation Rank		
	2019	12,113	
As at Jan 2024. 1=most deprived parish in the Church of England, 12,307=least deprived			

Parish population, Census and deprivation summary







Parish code: 270124

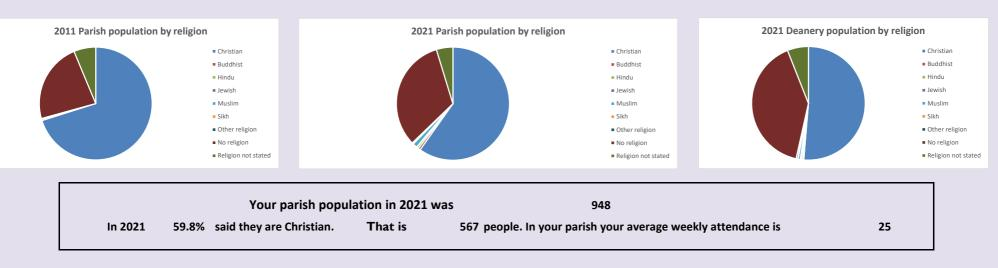
Number of churches in parish (2022): I

For more detailed census & deprivation info: see http://arcg.is/1RaS4CS https://www.churchofengland.org/researchandstats and http://www2.cuf.org.uk/poverty-england/poverty-map 558 V2 Produced by Diocese of Oxford September 2024

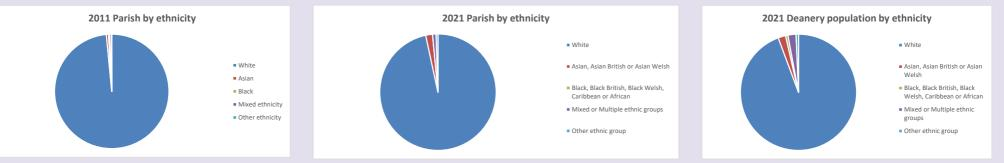
Census data: taken from the 2011 and 2021 national Census and the 2018 population update. Deprivation statistics: IMD taken from the English Indices of Deprivation, published by the Ministry of Housing, Communities & Local Government, Sept 2019. The above statistics have been mapped onto parish boundaries so are approximations. For more information, see: https://www.churchofengland.org/researchandstats

Warborough in the Deanery of ASTON & CUDDESDON

Religion of those in your parish



Ethnicity of those in your parish



Thoughts to ponder:

What has surprised you in these tables and charts?

Does your congregation(s) reflect the age and ethnic mix of your parish?

Where are those who have identified as Christians who do not attend your church(es)? Do you have other Christian denomination churches in your parish?

How might this influence your mission plans?

This dashboard contains figures as submitted by churches currently in the parish

Attendance statistics: taken from annual Statistics for Mission returns.

Average weekly attendance: attendance at Sunday and midweek church services & fresh expressions in October.