Census Dashboard for the parish of Garsington in the Deanery of ASTON & CUDDESDON

Population of parish and deanery 2011, 2018 and 2021


	Parish	Deanery
2011	1687	54913
2018	1667	55874
2021	1627	58788

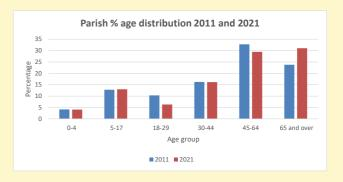
Parish Population Deanery Population 1800 70000 60000 50000 1200 40000 1000 800 30000 600 20000 400 10000 200 2018 2018 2011 2011

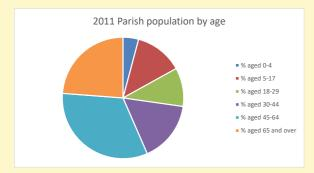
Parish population, Census and deprivation summary

Deprivation Rank 2019 10,061

As at Jan 2024. 1=most deprived parish in the Church of England, 12,307=least deprived









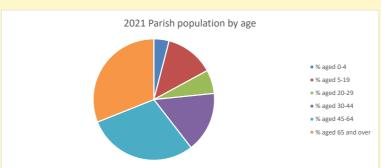
Number of churches in parish (2022): I

For more detailed census & deprivation info: see http://arcg.is/1RaS4CS

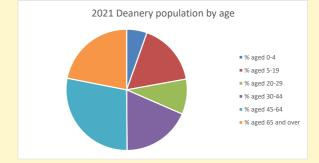
https://www.churchofengland.org/researchandstats and http://www2.cuf.org.uk/poverty-england/poverty-map

540

V2 Produced by Diocese of Oxford September 2024



NB different age groups: 5-17 in 2011, 5-19 in 2021



Census data: taken from the 2011 and 2021 national Census and the 2018 population update.

Deprivation statistics: IMD taken from the English Indices of Deprivation, published

by the Ministry of Housing, Communities & Local Government, Sept 2019.

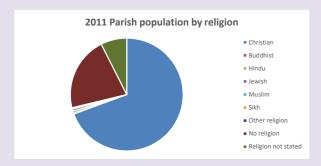
The above statistics have been mapped onto parish boundaries so are approximations.

For more information, see:

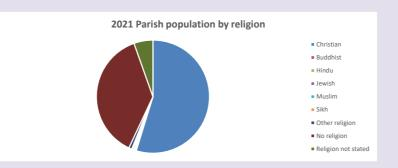
https://www.churchofengland.org/researchandstats

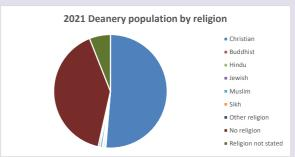
Garsington in the Deanery of ASTON & CUDDESDON

Religion of those in your parish



In 2021





Your parish population in 2021 was

54.8% said they are Christian.

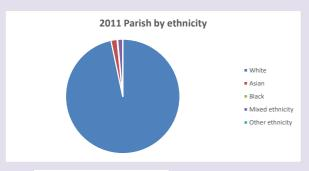
That is

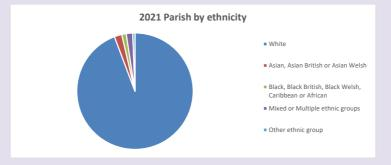
891 people. In your parish your average weekly attendance is

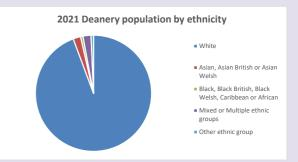
1627

33

Ethnicity of those in your parish







Thoughts to ponder:

What has surprised you in these tables and charts?

Does your congregation(s) reflect the age and ethnic mix of your parish?

Where are those who have identified as Christians who do not attend your church(es)? Do you have other Christian denomination churches in your parish?

How might this influence your mission plans?

This dashboard contains figures as submitted by churches currently in the parish Attendance statistics: taken from annual Statistics for Mission returns.

Average weekly attendance: attendance at Sunday and midweek church services & fresh expressions in October.