Census Dashboard for the parish of Dorchester in the Deanery of ASTON & CUDDESDON

Population of parish and deanery 2011, 2018 and 2021 Parish Deanery 2011 1053 54913 2018 1025 55874

2021

1006


58788

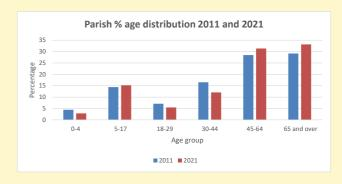
Parish population, Census and deprivation summary

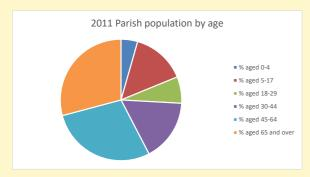
Deprivation Rank 2019 10,483

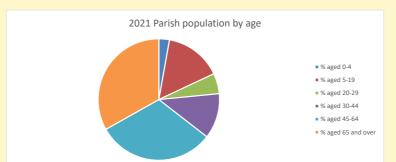
As at Jan 2024. 1=most deprived parish in the Church of England, 12,307=least deprived



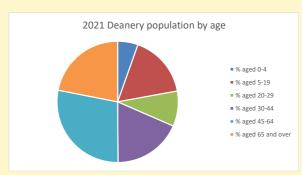








NB different age groups: 5-17 in 2011, 5-19 in 2021



Parish code: 270108

Number of churches in parish (2022): I

For more detailed census & deprivation info: see http://arcg.is/1RaS4CS

 $https://www.churchofengland.org/researchandstats\\ and http://www2.cuf.org.uk/poverty-england/poverty-map$

531

V2 Produced by Diocese of Oxford September 2024

Census data: taken from the 2011 and 2021 national Census and the 2018 population update.

Deprivation statistics: IMD taken from the English Indices of Deprivation, published

by the Ministry of Housing, Communities & Local Government, Sept 2019.

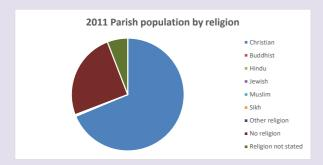
The above statistics have been mapped onto parish boundaries so are approximations.

For more information, see:

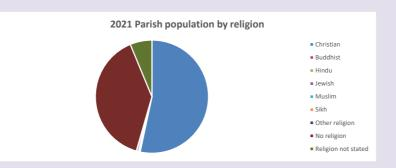
https://www.churchofengland.org/researchandstats

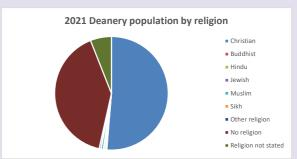
Dorchester in the Deanery of ASTON & CUDDESDON

Religion of those in your parish



In 2021





Your parish population in 2021 was

53.4% said they are Christian.

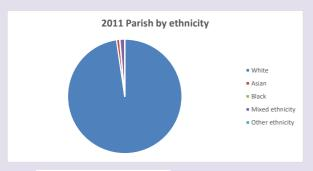
That is

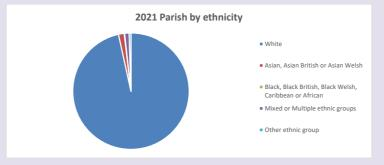
537 people. In your parish your average weekly attendance is

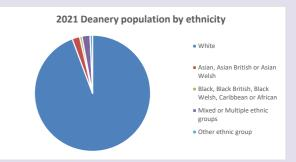
1006

201

Ethnicity of those in your parish







Thoughts to ponder:

What has surprised you in these tables and charts?

Does your congregation(s) reflect the age and ethnic mix of your parish?

Where are those who have identified as Christians who do not attend your church(es)? Do you have other Christian denomination churches in your parish?

How might this influence your mission plans?

This dashboard contains figures as submitted by churches currently in the parish Attendance statistics: taken from annual Statistics for Mission returns.

Average weekly attendance: attendance at Sunday and midweek church services & fresh expressions in October.