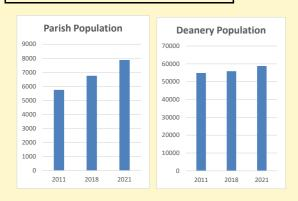
Census Dashboard for the parish of Thame: St Mary in the Deanery of ASTON & CUDDESDON

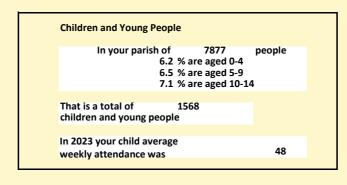
Population of parish and deanery 2011, 2018 and 2021 Parish Deanery 2011 5746 54913 2018 6753 55874 2021 7877 58788

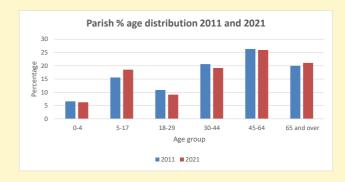
Parish population, Census and deprivation summary

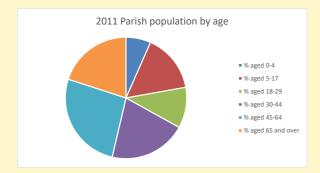
Deprivation Rank 2019 11,227

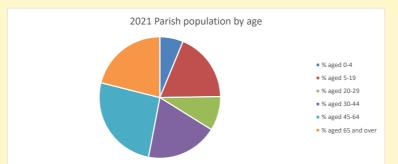
As at Jan 2024. 1=most deprived parish in the Church of England, 12,307=least deprived



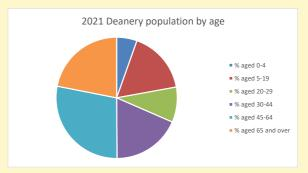








NB different age groups: 5-17 in 2011, 5-19 in 2021



Parish code: 270022

Number of churches in parish (2022): I

For more detailed census & deprivation info: see http://arcg.is/1RaS4CS

 $https://www.churchofengland.org/researchandstats\\ and http://www2.cuf.org.uk/poverty-england/poverty-map$

553

V2 Produced by Diocese of Oxford September 2024

Census data: taken from the 2011 and 2021 national Census and the 2018 population update.

Deprivation statistics: IMD taken from the English Indices of Deprivation, published

by the Ministry of Housing, Communities & Local Government, Sept 2019.

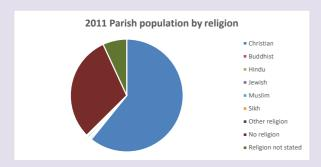
The above statistics have been mapped onto parish boundaries so are approximations.

For more information, see:

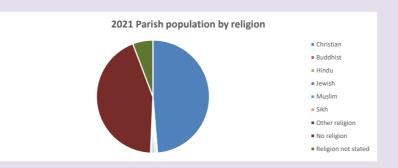
https://www.churchofengland.org/researchandstats

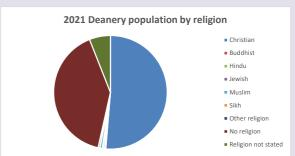
Thame: St Mary in the Deanery of ASTON & CUDDESDON

Religion of those in your parish



In 2021





Your parish population in 2021 was

48.7% said they are Christian.

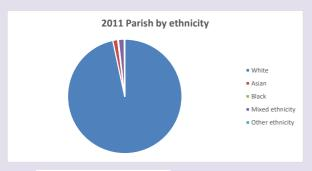
That is

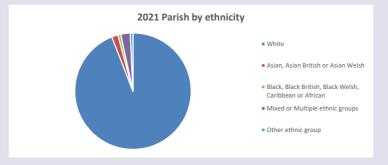
3837 people. In your parish your average weekly attendance is

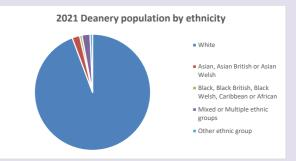
7877

270

Ethnicity of those in your parish







Thoughts to ponder:

What has surprised you in these tables and charts?

Does your congregation(s) reflect the age and ethnic mix of your parish?

Where are those who have identified as Christians who do not attend your church(es)? Do you have other Christian denomination churches in your parish?

How might this influence your mission plans?

This dashboard contains figures as submitted by churches currently in the parish Attendance statistics: taken from annual Statistics for Mission returns.

Average weekly attendance: attendance at Sunday and midweek church services & fresh expressions in October.

Every effort has been made to ensure that data are reliable. We would be pleased to be notified of any significant errors or omissions by email to parishreturns@oxford.anglican.org