Census Dashboard for the parish of North Abingdon in the Deanery of ABINGDON

Population of parish and deanery 2011, 2018 and 2021


Parish Deanery
2011 16103 66678
2018 16259 71442
2021 15779 72069

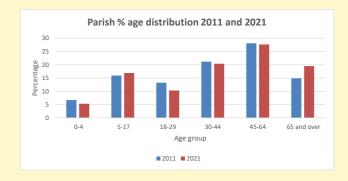
Parish Population Deanery Population 18000 14000 60000 12000 50000 10000 40000 8000 30000 6000 20000 4000 10000 2000 2018 2018 2011 2011

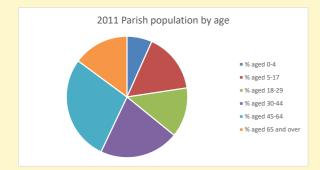
Parish population, Census and deprivation summary

Deprivation Rank 2019 11,451

As at Jan 2024. 1=most deprived parish in the Church of England, 12,307=least deprived







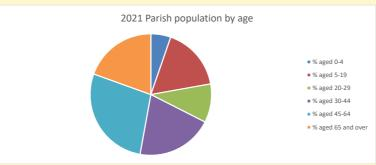
Parish code: 270876

Number of churches in parish (2022): 2

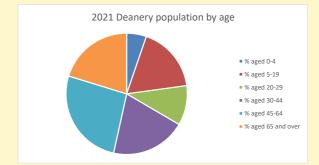
For more detailed census & deprivation info: see http://arcg.is/1RaS4CS

 $https://www.churchofengland.org/researchand stats \\ and http://www2.cuf.org.uk/poverty-england/poverty-map$

V2 Produced by Diocese of Oxford September 2024



NB different age groups: 5-17 in 2011, 5-19 in 2021



Census data: taken from the 2011 and 2021 national Census and the 2018 population update.

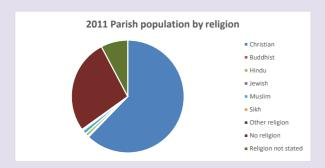
Deprivation statistics: IMD taken from the English Indices of Deprivation, published by the Ministry of Housing, Communities & Local Government, Sept 2019.

The above statistics have been mapped onto parish boundaries so are approximations. For more information, see:

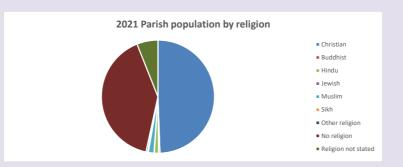
https://www.churchofengland.org/researchandstats

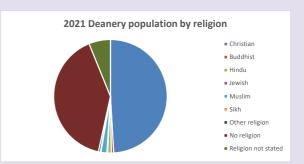
North Abingdon in the Deanery of ABINGDON

Religion of those in your parish



In 2021





Your parish population in 2021 was

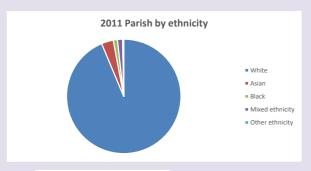
That is

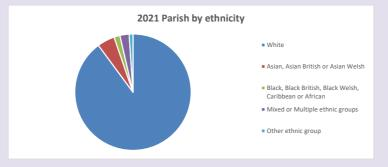
7799 people. In your parish your average weekly attendance is

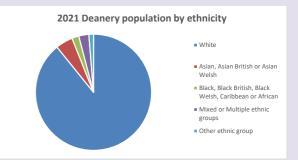
15779

422

Ethnicity of those in your parish







Thoughts to ponder:

What has surprised you in these tables and charts?

Does your congregation(s) reflect the age and ethnic mix of your parish?

Every effort has been made to ensure that data are reliable. We would be pleased to be notified of any significant errors or omissions by email to parishreturns@oxford.anglican.org

49.4% said they are Christian.

Where are those who have identified as Christians who do not attend your church(es)? Do you have other Christian denomination churches in your parish?

How might this influence your mission plans?

This dashboard contains figures as submitted by churches currently in the parish Attendance statistics: taken from annual Statistics for Mission returns.

Average weekly attendance: attendance at Sunday and midweek church services & fresh expressions in October.