Census Dashboard for the parish of Lathbury in the Deanery of NEWPORT

Population of parish and deanery 2011, 2018 and 2021

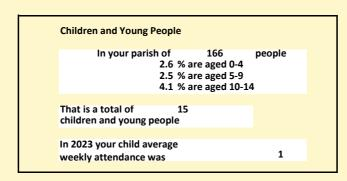
	Parish	Deanery
2011	188	32175
2018	148	31434
2021	166	33367
2021	166	33367

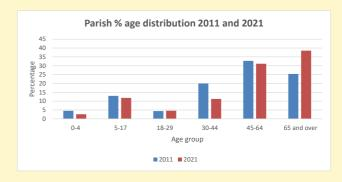
Parish Population Deanery Population 200 180 35000 30000 140 25000 120 100 20000 80 15000 60 10000 40 5000 20 2011 2018 2018 2011

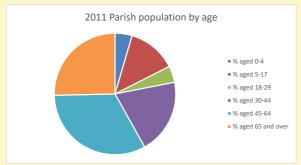
Parish population, Census and deprivation summary

Deprivation Rank 2019 6,656

As at Jan 2024. 1=most deprived parish in the Church of England, 12,307=least deprived









Number of churches in parish (2022): I

For more detailed census & deprivation info: see http://arcg.is/1RaS4CS

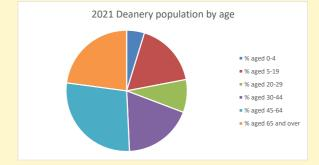
https://www.churchofengland.org/researchandstats and http://www2.cuf.org.uk/poverty-england/poverty-map

418

V2 Produced by Diocese of Oxford September 2024



NB different age groups: 5-17 in 2011, 5-19 in 2021



Census data: taken from the 2011 and 2021 national Census and the 2018 population update.

Deprivation statistics: IMD taken from the English Indices of Deprivation, published

by the Ministry of Housing, Communities & Local Government, Sept 2019.

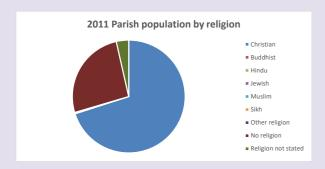
The above statistics have been mapped onto parish boundaries so are approximations.

For more information, see:

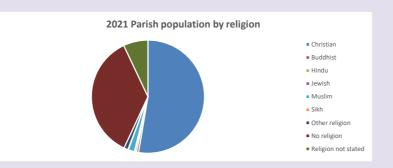
https://www.churchofengland.org/researchandstats

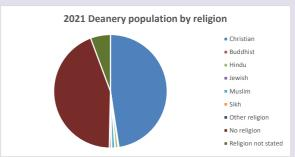
Lathbury in the Deanery of NEWPORT

Religion of those in your parish



In 2021





Your parish population in 2021 was

52.7% said they are Christian.

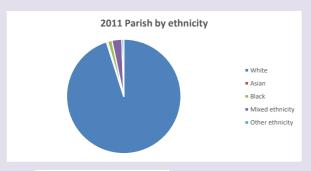
That is

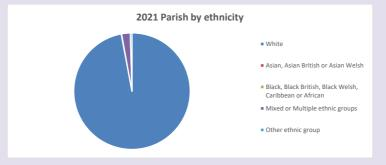
87 people. In your parish your average weekly attendance is

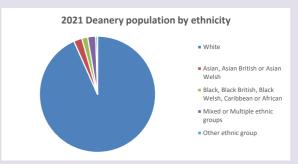
166

6

Ethnicity of those in your parish







Thoughts to ponder:

What has surprised you in these tables and charts?

Does your congregation(s) reflect the age and ethnic mix of your parish?

Where are those who have identified as Christians who do not attend your church(es)? Do you have other Christian denomination churches in your parish?

How might this influence your mission plans?

This dashboard contains figures as submitted by churches currently in the parish Attendance statistics: taken from annual Statistics for Mission returns.

Average weekly attendance: attendance at Sunday and midweek church services & fresh expressions in October.