Census Dashboard for the parish of Adstock in the Deanery of BUCKINGHAM

Population of parish and deanery 2011, 2018 and 2021


Parish	Deanery
362	21214
339	24156
372	23935
	339

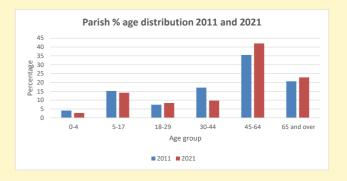
Parish Population Deanery Population 400 30000 350 25000 300 20000 250 200 15000 150 10000 100 5000 50 2011 2018 2021 2018 2011

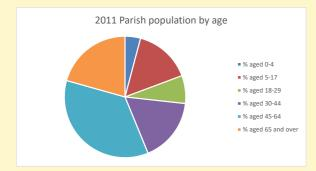
Parish population, Census and deprivation summary

Deprivation Rank 2019 10,033

As at Jan 2024. 1=most deprived parish in the Church of England, 12,307=least deprived







Parish code: 270628

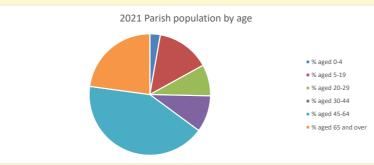
Number of churches in parish (2022): I

For more detailed census & deprivation info: see http://arcg.is/1RaS4CS

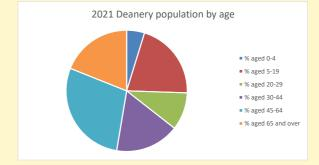
https://www.churchofengland.org/researchandstats and http://www2.cuf.org.uk/poverty-england/poverty-map

284

V2 Produced by Diocese of Oxford September 2024



NB different age groups: 5-17 in 2011, 5-19 in 2021



Census data: taken from the 2011 and 2021 national Census and the 2018 population update.

Deprivation statistics: IMD taken from the English Indices of Deprivation, published

Deprivation statistics: IPID taken from the English Indices of Deprivation, published

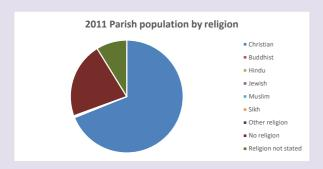
by the Ministry of Housing, Communities & Local Government, Sept 2019.

The above statistics have been mapped onto parish boundaries so are approximations.

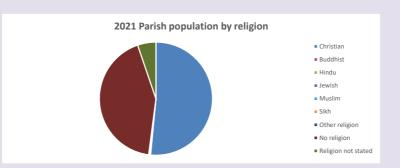
For more information, see:

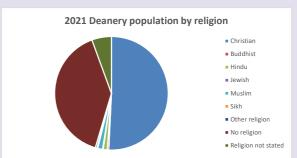
https://www.churchofengland.org/researchandstats

Religion of those in your parish



In 2021





Your parish population in 2021 was

51.5% said they are Christian.

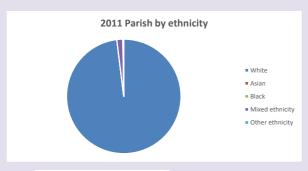
That is

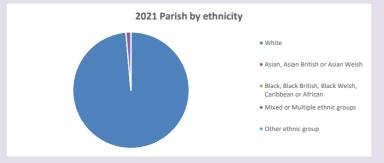
192 people. In your parish your average weekly attendance is

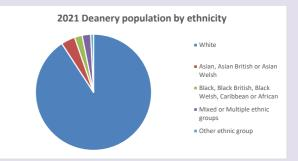
372

3

Ethnicity of those in your parish







Thoughts to ponder:

What has surprised you in these tables and charts?

Does your congregation(s) reflect the age and ethnic mix of your parish?

Every effort has been made to ensure that data are reliable. We would be pleased to be notified of any significant errors or omissions by email to parishreturns@oxford.anglican.org

Where are those who have identified as Christians who do not attend your church(es)? Do you have other Christian denomination churches in your parish?

How might this influence your mission plans?

This dashboard contains figures as submitted by churches currently in the parish Attendance statistics: taken from annual Statistics for Mission returns.