Census Dashboard for the parish of Oakley in the Deanery of AYLESBURY

Population of parish and deanery 2011, 2018 and 2021

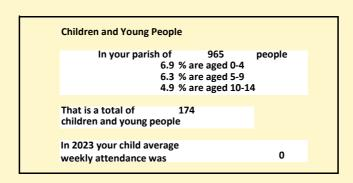
	Parish	Deanery
2011	830	104369
2018	862	121653
2021	965	124298

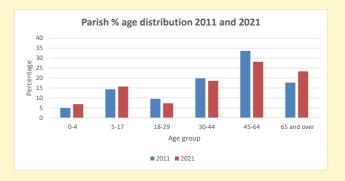
Parish Population Deanery Population 1200 140000 120000 1000 100000 80000 600 60000 400 40000 200 20000 2018 2011 2018 2011

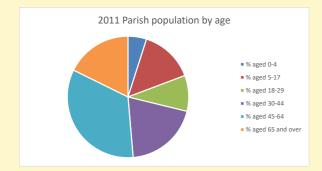
Parish population, Census and deprivation summary

Deprivation Rank 2019 10,262

As at Jan 2024. 1=most deprived parish in the Church of England, 12,307=least deprived







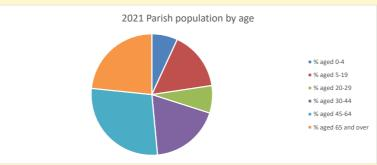
Parish code: 270619

Number of churches in parish (2022): I

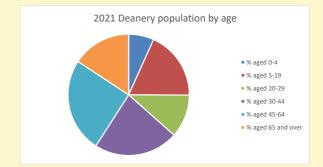
For more detailed census & deprivation info: see http://arcg.is/1RaS4CS

https://www.churchofengland.org/researchandstats and http://www2.cuf.org.uk/poverty-england/poverty-map

V2 Produced by Diocese of Oxford September 2024



NB different age groups: 5-17 in 2011, 5-19 in 2021



Census data: taken from the 2011 and 2021 national Census and the 2018 population update. Deprivation statistics: IMD taken from the English Indices of Deprivation, published by the Ministry of Housing, Communities & Local Government, Sept 2019.

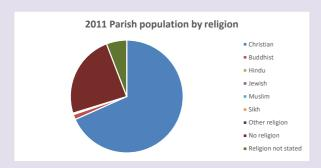
The above statistics have been mapped onto parish boundaries so are approximations.

For more information, see:

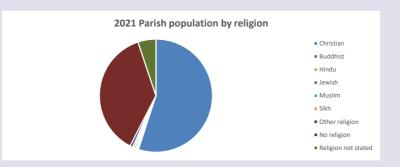
https://www.churchofengland.org/researchandstats

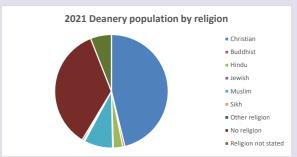
Oakley in the Deanery of AYLESBURY

Religion of those in your parish



In 2021





Your parish population in 2021 was

55.0% said they are Christian.

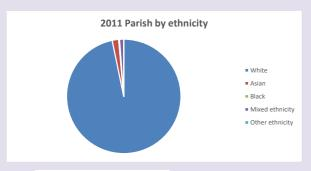
That is

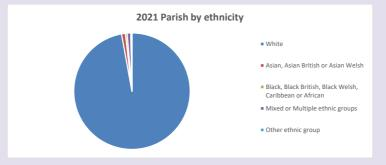
531 people. In your parish your average weekly attendance is

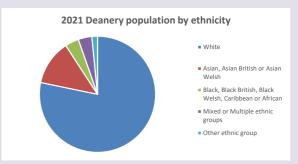
965

8

Ethnicity of those in your parish







Thoughts to ponder:

What has surprised you in these tables and charts?

Does your congregation(s) reflect the age and ethnic mix of your parish?

Where are those who have identified as Christians who do not attend your church(es)? Do you have other Christian denomination churches in your parish?

How might this influence your mission plans?

This dashboard contains figures as submitted by churches currently in the parish Attendance statistics: taken from annual Statistics for Mission returns.

Average weekly attendance: attendance at Sunday and midweek church services & fresh expressions in October.