## Census Dashboard for the parish of Aylesbury in the Deanery of AYLESBURY

# Population of parish and deanery 2011, 2018 and 2021 Parish Deanery


	Fallsii	Deanery
2011	26467	104369
2018	37004	121653
2021	38184	124298



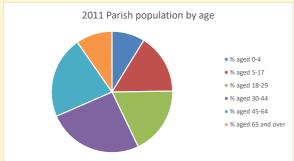
### Parish population, Census and deprivation summary

**Deprivation Rank** 2019 4,764

As at Jan 2024. 1=most deprived parish in the Church of England, 12,307=least deprived









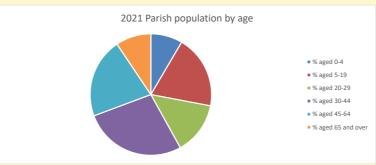
Parish code: 270594

Number of churches in parish (2022): 3

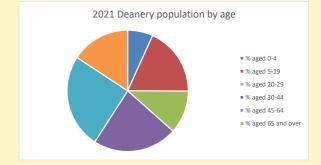
For more detailed census & deprivation info: see http://arcg.is/1RaS4CS

https://www.churchofengland.org/researchandstats and http://www2.cuf.org.uk/poverty-england/poverty-map

V2 Produced by Diocese of Oxford September 2024



NB different age groups: 5-17 in 2011, 5-19 in 2021



Census data: taken from the 2011 and 2021 national Census and the 2018 population update. Deprivation statistics: IMD taken from the English Indices of Deprivation, published

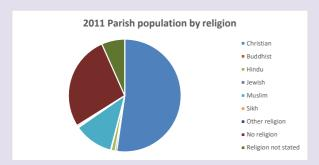
by the Ministry of Housing, Communities & Local Government, Sept 2019.

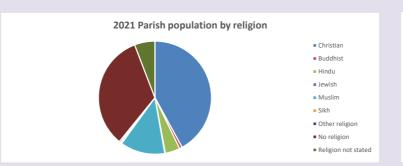
The above statistics have been mapped onto parish boundaries so are approximations.

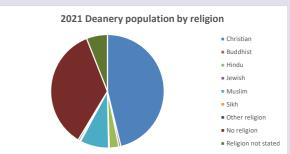
For more information, see:

https://www.churchofengland.org/researchandstats

#### Religion of those in your parish







Your parish population in 2021 was

38184

In 2021

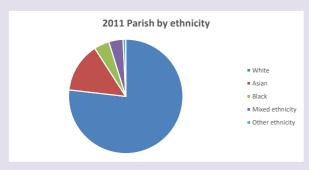
42.0% said they are Christian.

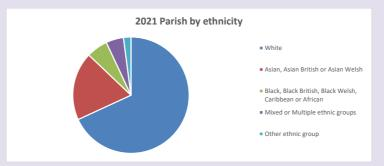
That is

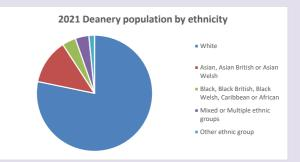
16047 people. In your parish your average weekly attendance is

178

### Ethnicity of those in your parish







# Thoughts to ponder:

What has surprised you in these tables and charts?

Does your congregation(s) reflect the age and ethnic mix of your parish?

Where are those who have identified as Christians who do not attend your church(es)? Do you have other Christian denomination churches in your parish?

How might this influence your mission plans?

This dashboard contains figures as submitted by churches currently in the parish Attendance statistics: taken from annual Statistics for Mission returns.

Average weekly attendance: attendance at Sunday and midweek church services & fresh expressions in October.