Census Dashboard for the parish of Wokingham: in the Deanery of SONNING


Population of parish and deanery 2011, 2018 and 2021 Parish Deanery 2011 13431 112039 2018 16129 118963 2021 18128 124678

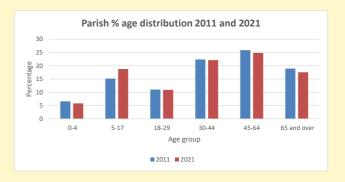
Parish Population Deanery Population 20000 140000 18000 120000 100000 14000 12000 80000 10000 60000 8000 6000 40000 4000 20000 2000 2018 2011 2018 2011

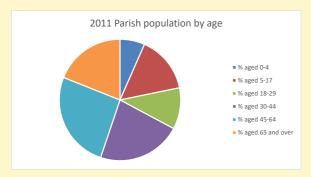
Parish population, Census and deprivation summary

Deprivation Rank 2019 11,538

As at Jan 2024. 1=most deprived parish in the Church of England, 12,307=least deprived









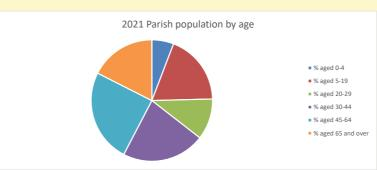
Number of churches in parish (2022): I

For more detailed census & deprivation info: see http://arcg.is/1RaS4CS

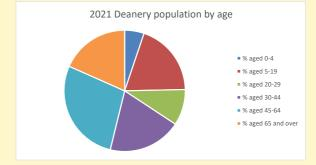
 $https://www.churchofengland.org/researchandstats\\ and http://www2.cuf.org.uk/poverty-england/poverty-map$

204

V2 Produced by Diocese of Oxford September 2024



NB different age groups: 5-17 in 2011, 5-19 in 2021



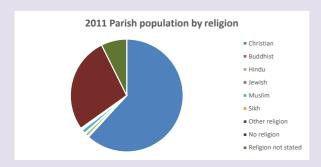
Census data: taken from the 2011 and 2021 national Census and the 2018 population update.

Deprivation statistics: IMD taken from the English Indices of Deprivation, published by the Ministry of Housing, Communities & Local Government, Sept 2019.

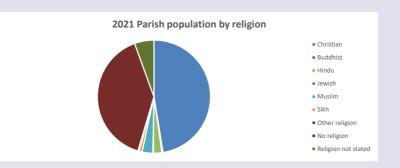
The above statistics have been mapped onto parish boundaries so are approximations. For more information, see:

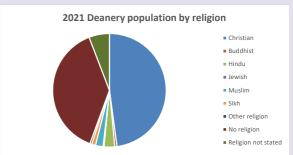
https://www.churchofengland.org/researchandstats

Religion of those in your parish



In 2021





Your parish population in 2021 was

47.4% said they are Christian.

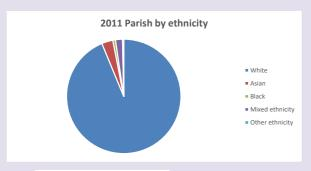
That is

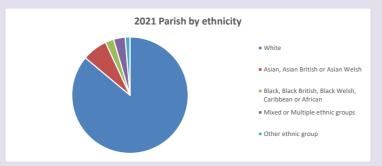
8595 people. In your parish your average weekly attendance is

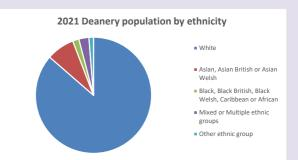
18128

291

Ethnicity of those in your parish







Thoughts to ponder:

What has surprised you in these tables and charts?

Does your congregation(s) reflect the age and ethnic mix of your parish?

Where are those who have identified as Christians who do not attend your church(es)? Do you have other Christian denomination churches in your parish?

How might this influence your mission plans?

This dashboard contains figures as submitted by churches currently in the parish Attendance statistics: taken from annual Statistics for Mission returns.

Average weekly attendance: attendance at Sunday and midweek church services & fresh expressions in October.