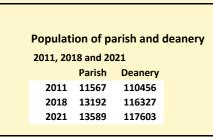
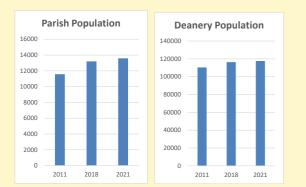
Census Dashboard for the parish of Maidenhead: St Luke in the Deanery of Maidenhead and Windsor





	Deprivation Rank		
	2019	10,352	
As at Jan 2024. 1=most deprived parish in the Church of England, 12,307=least deprived			

Parish population, Census and deprivation summary

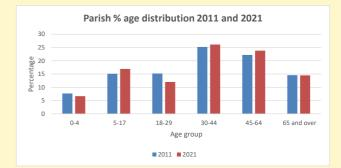
 Children and Young People

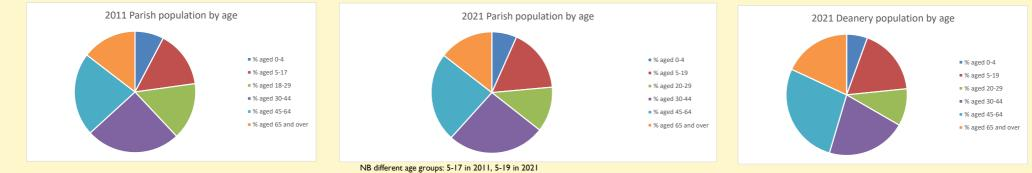
 In your parish of
 13589
 people

 6.7 % are aged 0-4
 6.3 % are aged 5-9
 5.8 % are aged 10-14

 That is a total of
 2545
 children and young people

 In 2023 your child average
 10





Parish code: 270384

Number of churches in parish (2022): I

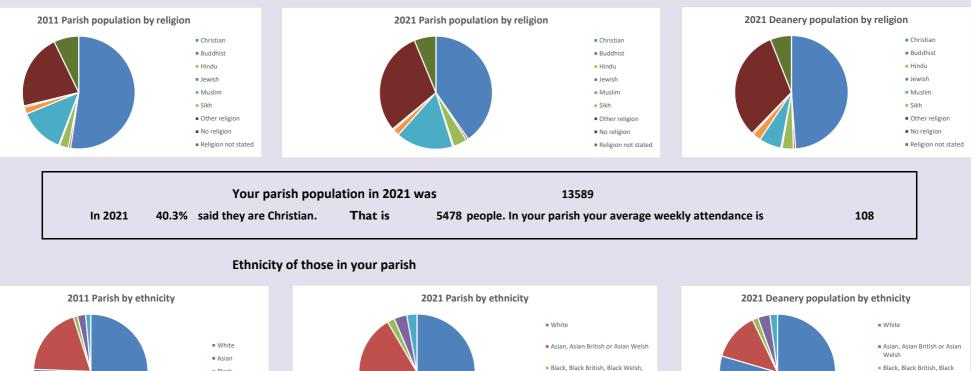
For more detailed census & deprivation info: see http://arcg.is/IRaS4CS https://www.churchofengland.org/researchandstats and http://www2.cuf.org.uk/poverty-england/poverty-map

98 V2 Produced by Diocese of Oxford September 2024 Census data: taken from the 2011 and 2021 national Census and the 2018 population update. Deprivation statistics: IMD taken from the English Indices of Deprivation, published by the Ministry of Housing, Communities & Local Government, Sept 2019. The above statistics have been mapped onto parish boundaries so are approximations. For more information, see: https://www.churchofengland.org/researchandstats

Every effort has been made to ensure that data are reliable. We would be pleased to be notified of any significant errors or omissions by email to parishreturns@oxford.anglican.org

Maidenhead: St Luke in the Deanery of Maidenhead and Windsor

Religion of those in your parish



Caribbean or African

Other ethnic group

Mixed or Multiple ethnic groups

Asian
Black
Mixed ethnicity
Other ethnicity

Thoughts to ponder:

What has surprised you in these tables and charts?

Does your congregation(s) reflect the age and ethnic mix of your parish?

Where are those who have identified as Christians who do not attend your church(es)? Do you have other Christian denomination churches in your parish?

How might this influence your mission plans?

This dashboard contains figures as submitted by churches currently in the parish Attendance statistics: taken from annual Statistics for Mission returns.

Average weekly attendance: attendance at Sunday and midweek church services & fresh expressions in October.

Welsh, Caribbean or African

Mixed or Multiple ethnic

Other ethnic group

groups