Census Dashboard for the parish of Purley in the Deanery of BRADFIELD

Population of parish and deanery 2011, 2018 and 2021


	Parish	Deanery
2011	5918	36891
2018	6044	37607
2021	6126	38450

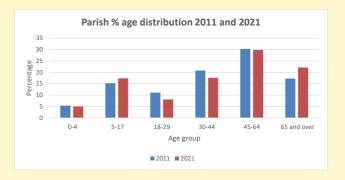
Parish Population Deanery Population 7000 45000 40000 6000 35000 5000 30000 25000 3000 20000 15000 2000 10000 1000 5000 2018 2011 2011 2018

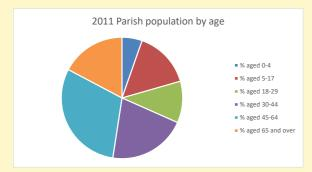
Parish population, Census and deprivation summary

Deprivation Rank 2019 11,642

As at Jan 2024. 1=most deprived parish in the Church of England, 12,307=least deprived









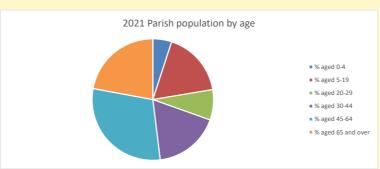
Number of churches in parish (2022): I

For more detailed census & deprivation info: see http://arcg.is/1RaS4CS

https://www.churchofengland.org/researchandstats and http://www2.cuf.org.uk/poverty-england/poverty-map

77

V2 Produced by Diocese of Oxford September 2024



NB different age groups: 5-17 in 2011, 5-19 in 2021



Census data: taken from the 2011 and 2021 national Census and the 2018 population update.

Deprivation statistics: IMD taken from the English Indices of Deprivation, published

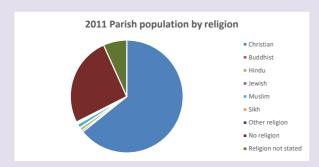
by the Ministry of Housing, Communities & Local Government, Sept 2019.

The above statistics have been mapped onto parish boundaries so are approximations.

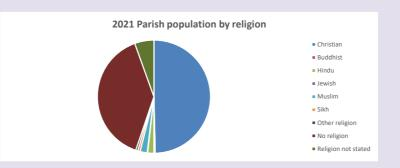
For more information, see:

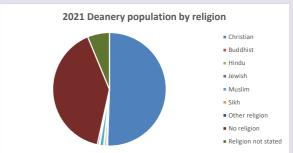
https://www.churchofengland.org/researchandstats

Religion of those in your parish



In 2021





Your parish population in 2021 was

49.6% said they are Christian.

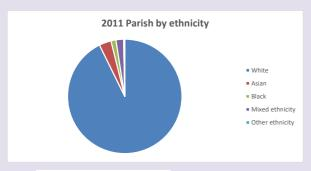
That is

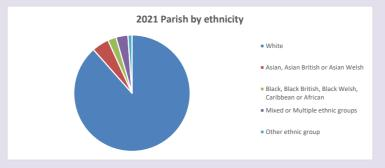
3041 people. In your parish your average weekly attendance is

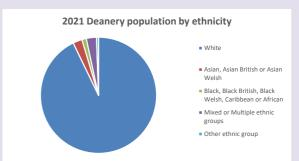
6126

95

Ethnicity of those in your parish







Thoughts to ponder:

What has surprised you in these tables and charts?

Does your congregation(s) reflect the age and ethnic mix of your parish?

Where are those who have identified as Christians who do not attend your church(es)? Do you have other Christian denomination churches in your parish?

How might this influence your mission plans?

This dashboard contains figures as submitted by churches currently in the parish Attendance statistics: taken from annual Statistics for Mission returns.

Average weekly attendance: attendance at Sunday and midweek church services & fresh expressions in October.

Every effort has been made to ensure that data are reliable. We would be pleased to be notified of any significant errors or omissions by email to parishreturns@oxford.anglican.org