Census Dashboard for the parish of Oxford: St Frideswide w Binsey in the Deanery of OXFORD

Population of parish and deanery 2011, 2018 and 2021 Parish Deanery


	Parisii	Deanery
2011	2864	68104
2018	2878	70461
2021	3038	70560

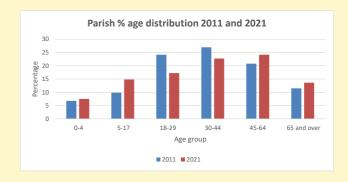


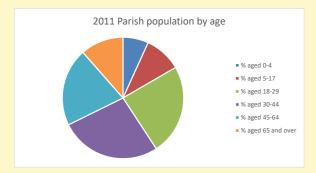
Parish population, Census and deprivation summary

Deprivation Rank 2019 8,855

As at Jan 2024. 1=most deprived parish in the Church of England, 12,307=least deprived









Number of churches in parish (2022): 2

For more detailed census & deprivation info: see http://arcg.is/1RaS4CS

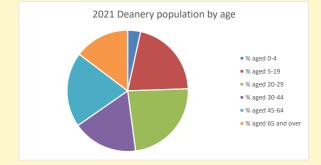
https://www.churchofengland.org/researchandstats and http://www2.cuf.org.uk/poverty-england/poverty-map

27

V2 Produced by Diocese of Oxford September 2024



NB different age groups: 5-17 in 2011, 5-19 in 2021



Census data: taken from the 2011 and 2021 national Census and the 2018 population update.

Deprivation statistics: IMD taken from the English Indices of Deprivation, published

Deprivation statistics: IPID taken from the English Indices of Deprivation, published

by the Ministry of Housing, Communities & Local Government, Sept 2019.

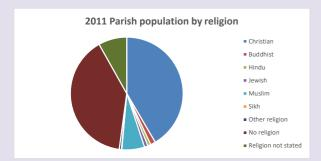
The above statistics have been mapped onto parish boundaries so are approximations.

For more information, see:

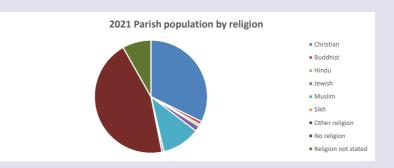
https://www.churchofengland.org/researchandstats

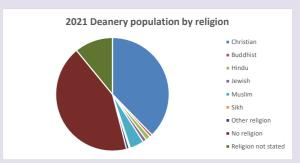
Oxford: St Frideswide w Binsey in the Deanery of OXFORD

Religion of those in your parish



In 2021





Your parish population in 2021 was

32.3% said they are Christian.

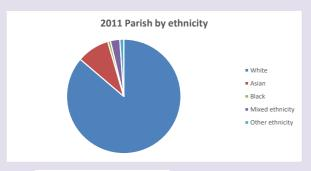
That is

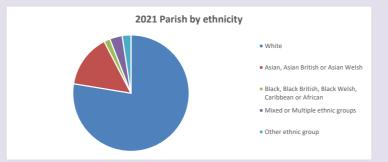
981 people. In your parish your average weekly attendance is

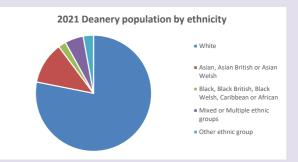
3038

53

Ethnicity of those in your parish







Thoughts to ponder:

What has surprised you in these tables and charts?

Does your congregation(s) reflect the age and ethnic mix of your parish?

Every effort has been made to ensure that data are reliable. We would be pleased to be notified of any significant errors or omissions by email to parishreturns@oxford.anglican.org

Where are those who have identified as Christians who do not attend your church(es)? Do you have other Christian denomination churches in your parish?

How might this influence your mission plans?

This dashboard contains figures as submitted by churches currently in the parish Attendance statistics: taken from annual Statistics for Mission returns.

Average weekly attendance: attendance at Sunday and midweek church services & fresh expressions in October.