Census Dashboard for the parish of Headington: St Andrew in the Deanery of COWLEY

Population of parish and deanery 2011, 2018 and 2021 Parish Deanery 2011 7010 104650 2018 8468 105863 2021 7564 113752

Parish Population Deanery Population 9000 120000 7000 6000 80000 5000 60000 4000

40000


20000

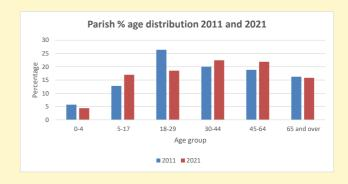
2011 2018

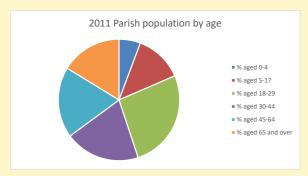
Parish population, Census and deprivation summary

Deprivation Rank 2019 7,857

As at Jan 2024. 1=most deprived parish in the Church of England, 12,307=least deprived









3000

2000

1000

Number of churches in parish (2022): I

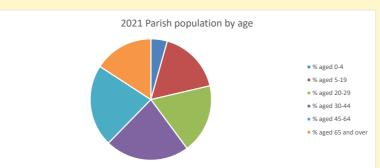
2018

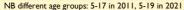
2011

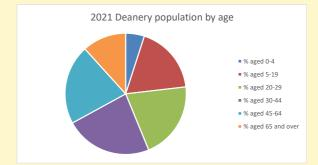
For more detailed census & deprivation info: see http://arcg.is/1RaS4CS

https://www.churchofengland.org/researchandstats and http://www2.cuf.org.uk/poverty-england/poverty-map

V2 Produced by Diocese of Oxford September 2024





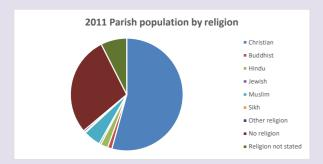


Census data: taken from the 2011 and 2021 national Census and the 2018 population update. Deprivation statistics: IMD taken from the English Indices of Deprivation, published by the Ministry of Housing, Communities & Local Government, Sept 2019. The above statistics have been mapped onto parish boundaries so are approximations.

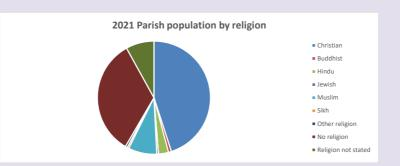
For more information, see:

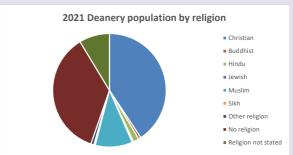
https://www.churchofengland.org/researchandstats

Religion of those in your parish



In 2021





Your parish population in 2021 was

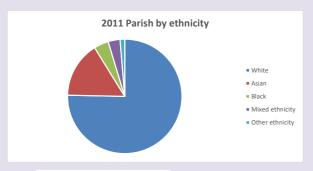
That is

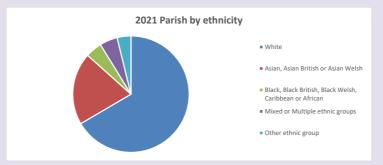
3405 people. In your parish your average weekly attendance is

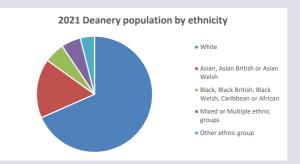
7564

84

Ethnicity of those in your parish







Thoughts to ponder:

What has surprised you in these tables and charts?

Does your congregation(s) reflect the age and ethnic mix of your parish?

45.0% said they are Christian.

Where are those who have identified as Christians who do not attend your church(es)? Do you have other Christian denomination churches in your parish?

How might this influence your mission plans?

This dashboard contains figures as submitted by churches currently in the parish Attendance statistics: taken from annual Statistics for Mission returns.

Average weekly attendance: attendance at Sunday and midweek church services & fresh expressions in October.